

Custom-built for your lifestyle

Revolution's aptly named Desire Series combines the best of all worlds, on road they are remarkably compact and easy to drive, yet in living mode are supremely spacious with unparalleled functionality with luxury standard features all at an amazingly affordable price that cannot be matched by any other Manufacturer. More importantly in "travelling mode" the Desire's entire range maintains full access to the kitchen, lounge, wardrobe, and rear bathroom.

On road the Revolution's Desire Range's modern slim-line aerodynamic contoured body and awning that does not protrude out past the body is narrower than other luxury car-licenced motorhomes. In combination with the standard 3D 360° "Birds Eye View Camera system" our Desire Range are infinitely easier to drive, much safer to negotiate tight country roads or heavy city traffic and make parking in confined areas like caravan parks a breeze.

Our Desire Series

Car Licence -

Luxe Range 20-22ft – with or without full-length slide-out. Includes our popular Luxe22 SL – built on a MWB chassis and is only 40mm wider each side of the front cab. Option for true off-grid living - 4x4 with 800w solar and 400amp Lithium batteries, generator, diesel heating and longer range fuel tank.

Desire Range 22-25ft – with or without a full-length slide-out – available in 2 sizes - 2.21metres wide with internal height of 1.95 (6'5") & 2.41metres (widest point) with internal height of 2.03metres (6'8").

Light Rigid Licence - Desire 26SL, Indulgence Range 26-30ft, motorhomes with a 'toy-garage' and our 30ft Sanctuary motorhome complete with Automated windows and blind system with option of 2 lounges.

The Desire SL & Desire Indulgence Ranges' much stronger, longer and wider full length driver's side slide-out which includes our rear bathroom, transforms the interior living space to become an unparalleled 3.1 meters + wide with standard features like the largest kitchens, genuine queen sized beds, expansive full depth hanging wardrobes & storage space, and the largest rear bathroom on the market that features a large separate shower cubicle, market-leading storage plus full length mirrors. Our Desire SL & Indulgence Range truly stands out from the crowd in functionality and price.

The variety of sleeping arrangements include full size Twin singles, genuine Island double or Queen bed and in the Desire 26SL & Indulgence range the option of a genuine island king size bed. Our 30ft range has sliding doors to separate the living/entertaining area from the bedroom with cinema chairs, 4 seat/4berth, or 2 lounge option.

We also offer a car licence 4 seat/4 berth option on the Desire 24SL, and Indulgence LR 26-30ft range.

We can design and custom-build you a motorhome with a rear garage for; motor bikes, 2-seat golf cart, karts and quad bikes — with or without a workshop, complete with automated platforms and ramps. Please email us at info@revolutionmotorhomes.com.au for more details.

If you take the time to compare our Luxury Desire Series to our competitors' similar sized motorhomes you quickly realise Revolution's designs, technology, structural strength, quality, luxury, vehicle safety and value for money are truly unrivalled.

To ensure Revolution exceeds even the most decerning customer's expectations, Revolution has optimised every part of its new ground-breaking Desire Series.

For example, while other manufacturers simply graft a square box to the back of driver's cabin which dangerously leaves the awning protruding out past the side of the vehicle by approx. 120mm the driver cannot see the awning in their mirrors. This leads to the awning commonly being damaged or completely smashed off the motorhome by being hit against corners of buildings, over hanging branches or when parking in streets where the gutters are lower than the road way as the motorhome is being parked even near power poles and street signs. Because our Desire range side walls are slightly tapered, our awnings do not protrude out past the side of the motorhome's body

Revolution's slimmer slightly tapered body shape not only gives our motorhomes a much smoother more aerodynamic fully integrated appearance much easier to drive, triangulating the body shape significantly increases the strength and rigidity of the entire motorhome including our vitally important roll-over frame, with internal and external structural frames with full length covings that protect the edges and provides superior water-proofing.

We work closely with our clients to ensure their custom-built motorhome exceed their expectations. Luxe Range, Desire 22 and Desire 22 SL have a variety of floorplans (not shown) – please contact for more information.

Revolution's Desire and Indulgence Cab Chassis Series are available on either the new 8-speed VW Crafter, new Iveco Daily, the Mercedes Benz Sprinter or Mercedes Sprinter 4 x4.

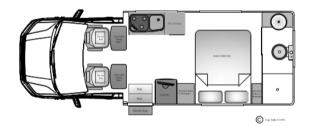


Price Based on VW Crafter

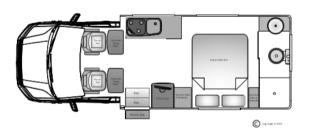


DESIRE Range –	22	24	25	26
√ Standard opt Optional n/a Not Applicable	Car Licence	Car Licence	Car Licence	Car Licence
Dimensions				
Width – widest point incl. standard cassette awning	2210mm	2210mm	2210mm	2210mm
Height (including roof-top air-con)	3055mm	3055mm	3055mm	3055mm
Length in feet/metres	22ft/6.7m	24ft/7.32m	25ft/7.62m	26ft/7.92m
Internal Height	6′5″/1.955m	6'5"/1.955m	6'5"/1.955m	6'5"/1.955m
Sleeping arrangements – Full size beds				
Twin Single beds	opt	opt	opt	opt
Double bed (bolster for queen length opt)	✓	✓	√	✓
Queen Bed	n/a	n/a	n/a	opt
General				
3D Bird's Eye View 360 degree Driving camera system with				
recorder	√	√	√	4 5
Heavy Duty Wall Mounted Awning	4m	4m	4.5m	4.5m
Roof mounted Air Conditioner	√	√	√	√
Gas bottles	2 x 4kg	2 x 4kg	2 x 4.5kg	2 x 4.5kg
Exterior Storage Bins (not incl. Gas)	5	5	6	6
Solar Power charging system	200w	200w	300w	300w
Lithium Battery 120ah	1	1	2	2
Double Pole twin Power Points	5	5	6	6
Water Tanks – Litres Fresh/Grey	140/140	140/140	140/140	140/140
Wardrobe	550mm	670mm	780mm	780mm
Mirror HD LED TV with built-in DVD	24"	24"	28"	28"
2 separate dining tables	√	✓	√	√
3rd dining table for lounge seat/dinette	n/a	opt	opt	opt
Straight lounge seat	n/a	1230mm	1230mm	1400mm
Dometic CRX 140ltr fridge freezer	√	√	n/a	n/a
Dometic 190ltr fridge freezer	opt	opt	√	√
Custom-built DriveAway Price from	\$159,200	\$167,880	\$175,500	\$183,280

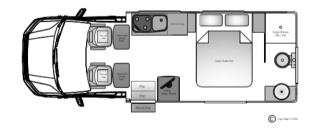
DESIRE 22 - 136ltr fridge



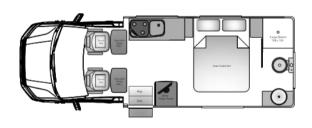
DESIRE 22 - 190ltr fridge



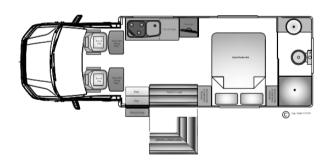
DESIRE 22 with 136ltr fridge



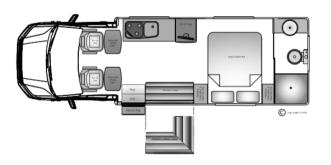
DESIRE 22 with 190ltr fridge



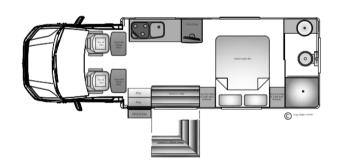
DESIRE 24 136ltr fridge



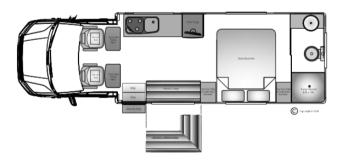
DESIRE 24 190ltr fridge



DESIRE 25



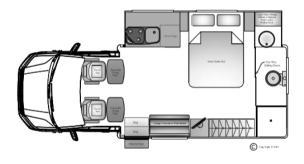
DESIRE 26



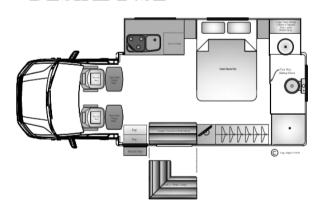
Optional Iveco 4x4, I Mercedes Benz Sprinter or Mercedes Sprinter 4x4 (Dealer's RRP)
Optional width of 2410mm



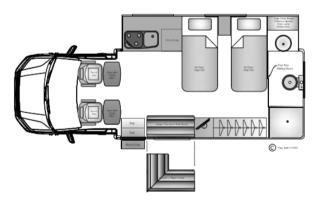
DESIRE 22SL

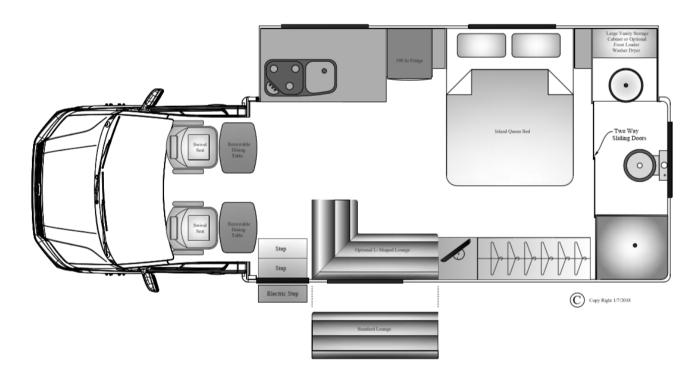


DESIRE 24SL



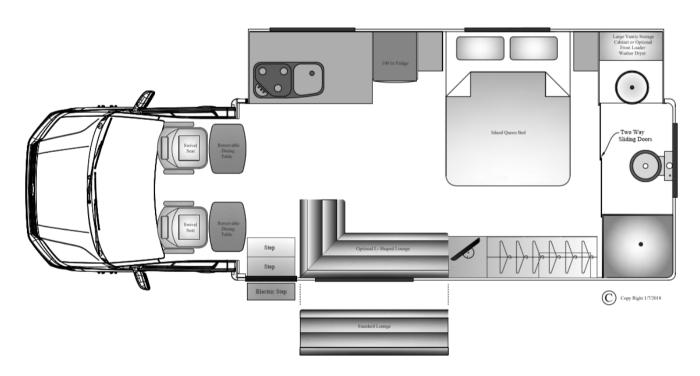
DESIRE 24SL twin beds





DESIRE 25

Slide-out Mechanism. Provisional Patent #2018901534



DESIRE 26

Slide-out Mechanism. Provisional Patent #2018901534

- CUSTOM FLOOR PLAN EXAMPLES

DESIRE SL Range –	22	24	25	26
full Driver's side slide-out	Car Licence	Car Licence	Car Licence	L R licence*
√ Standard opt Optional n/a Not Ap	plicable			
Dimensions				
Width – widest point incl. awning	2240mm	2240mm	2240mm	2240mm
Height (including fan hatches)- split air con	2975mm	2975m	2975mm	2975mm
Length in feet/metres	22ft/6.7m	24ft/7.32m	25ft/7.62m	26ft/7.92m
Internal Height	6′5″/1.955m	6′5″/1.955m	6′5″/1.955m	6′5″/1.955m
Internal Width	3000mm	3000mm	3000mm	3000mm
Full Driver's side slide-out length	3870mm	4480mm	4760mm	5070mm
Sleeping arrangements – Full size beds				
Double bed with 2 bedside units	√	opt	opt	opt
Twin Single Beds with 1 central bedside unit	n/a	opt	n/a	opt
Queen Bed with 2 Bedside units	opt	√	√	√
General				
3D Bird's Eye View 360 degree Driving camera	,	,	,	,
system with recorder	√	√	✓	√
Leather Seating	\checkmark	\checkmark	✓	√
Roof mounted Air Conditioner option**	3135mm	3135mm	3135mm	3135mm
Heavy Duty Wall Mounted Awning	4m	4m	4.5m	4.5m
9kg gas bottles	2	2	2	2
Exterior Storage Bins (not incl. Gas)	5	5	6	6
Water Tanks – Litres Fresh/Grey	118/70 ^	140/140	140/140	140/140
Solar Power charging system	200w	200w	300w	300w
Lithium Battery 120ah	1	1	2	2
Smart Inverter 25ltr Microwave Oven	✓	✓	✓	√
Full hanging Wardrobe/s	1600mm	1800mm	1800mm	1800mm
Smart HD LED TV with built-in DVD	24"	24"	28"	28"
2 separate dining tables	✓	✓	✓	✓
3rd dining table for lounge seat/dinette	opt	opt	opt	opt
Straight lounge seat	1000mm	1200mm	1500mm	1800mm
Optional Corner Lounge seat	n/a	opt	opt	opt
Dometic CRX 140 fridge	✓	✓	n/a	n/a
Dometic 190ltr fridge freezer	n/a	n/a	✓	✓
*Custom-built DriveAway Price from	<i>\$186,725</i>	\$194,260	\$206,579	\$219,640

Optional 2410mm width and 2.035mm (6'8") interior height POA
*Price Based on VW Crafter 50 chassis & the Desire 26 – VW Crafter 55
Optional Mercedes Benz, Mercedes 4x4 or Iveco Daily, Iveco 4x4 POA
Various other options include; exterior bbq, slide-out kitchen, generator, diesel central heating, macerating toilet, Wi-Fi Router, Convection Microwave, Altitude 12v awning, Awning room

DESIRE SERIES – Indulgence range - light rigid truck licence ✓ Standard opt Optional n/a Not Applicable	26 Iveco Daily 50C	30 Iveco Daily 70C	Sanctuary Iveco Daily 70C
Dimensions			
Width	2410mm	2410mm	2410mm
Height (including air conditioners)	3135mm	3135mm	3135mm
Length in feet/metres	26ft/7.92m	30ft/9.14m	30ft/9.14m
Internal Height	6'8"/2035mm	6'8"/2035mm	6'8"/2035mm
Internal Width with full length slide-out	3200mm	3200mm	3200mm
Sleeping arrangements – Full size beds			
Twin Single Beds with 1 central bedside unit	opt	opt	opt
Queen Bed with 2 Bedside units	<i>y</i>		<i>'</i>
King Bed with 2 bedside units	opt	opt	opt
General			
3D Bird's Eye View 360 degree Driving camera system	√	√	√
Leather Seating	<i>J</i>	<u> </u>	√
Automated Windows and Blind system	opt	opt	✓
Roof mounted Air Conditioner (or split system)	√	X 2	X 2
12v Carefree Altitude Awning with LED lighting	5m	6m	6m
9kg gas bottles	X 2	X 2	X 2
Exterior Storage Bins (not incl. Gas)	5	7	7
Water Tanks – Litres Fresh/Grey/Black	200/150/50	300/200/60	300/200/60
Solar Power charging system	300w	400w	600w
Lithium Battery 200ah	2	3	3
Oven with 3 burner gas hob + 1 electric hob	√	✓	√
Full height pantry	n/a	✓	√
Removeable dining table to create dinette for lounge	√	✓	✓
Smart HD LED TV with built-in DVD & WiFi router	28"	28" & 32"	28" & 32"
Straight lounge seat	1200mm	1800mm	1800mm
Cnr Lounge seat or dinette or twin cinema chairs	n/a	opt	opt
Dometic 190ltr fridge freezer	√	n/a	n/a
Vitrifrigo 232ltr Fridge freezer	opt	✓	n/a
TWIN 150ltr fridge freezers (180ltr fridge/120freezer)	n/a	opt	✓
NCE Washing machine	√	✓	Plus Dryer
RMH's Non vacuum, odourless self-cleaning Macerating	√	✓	✓
Toilet system			
Tec29 Generator & Pure Sine wave inverter	3000w	5000w	6000w
Hydraulic levelling leg system and Tow Bar	√	√	√
Diesel Heating	√	√	√
Tyre pressure monitoring/onboard tyre inflation system	Opt	√ ✓	√ Dluc T\/
Exterior Kitchen	Opt	V	Plus TV
Custom-built DriveAway Price from	\$242,750	\$274,400	\$303,450

Other Options include

Mercedes Benz 519 Single Cab Chassis or Mercedes Benz 4x4, Iveco Daily 70C (Indulgence 26SL) Iveco EuroCargo – Medium Rigid Licence with overall length 36-40ft custom floorplans available.

Other Upgrades available

- Exterior fridge
- Mirror TV, external TV
- 4 seats / 4 berth/dinette
- Exterior bbg
- Slide-out kitchen
- Convection Microwave
- Induction cooktop with Oven/Grill
- Sound bar
- Bull Bar
- Automated Window & Blind system

- Extra batteries, extra Solar
- Additional water
- Elevating bedhead lifts
- Awning Room
- SatKing Pro Max/SatKing Orbit
- Custom Toy Garage
- 2 lounges with dining (30ft)
- Bike rack system
- Security system

- CUSTOM FLOOR PLAN EXAMPLE

Revolution Motorhomes innovative designs and layouts are protected by Patents, Registered Designs, Registered Trademark and Copyrights.

WARNING – Mirroring or copying any or part of these layouts are not an innovative step and remains Revolution Motorhomes Intellectual Property

